
TANDEM plus 562F full extension drawer runners

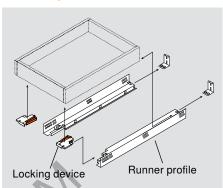
Overlay application



Description

- Full extension concealed drawer runners
- Available with integrated BLUMOTION
- For 19 (3/4") max. drawer side thickness
- Rear tilt adjustment
- Concealed roller carriages with permanently lubricated synthetic rollers create a smooth running action
- Locking devices enable easy drawer insertion and removal
- Force-guided right side and ±1.5 (1/16") tolerance-compensating left side
- Dynamic load capacity of 75 lb
- Static load capacity of 100 lb

Basic components



Other applications





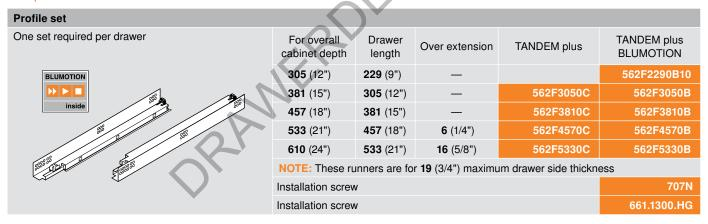


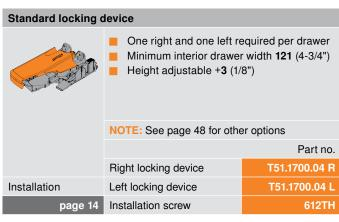


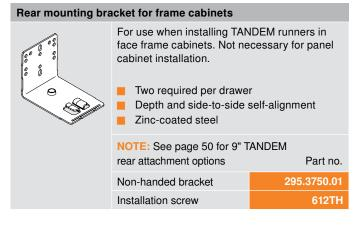




Components



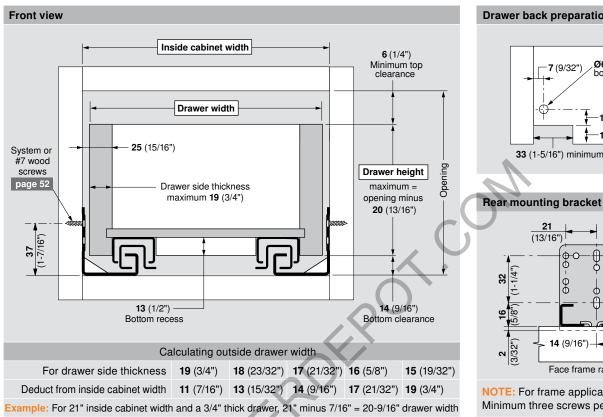




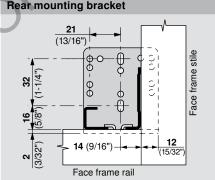
Using TANDEM page 14 Drawer preparation page 15 Accessories page 52 Assembly aids page 54

Full 19 (3/4") 75 lb 100 lb

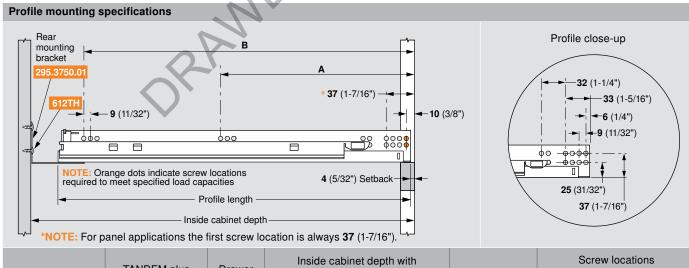
Drawer and cabinet specifications



Drawer back preparation Ø6 x 10 bore for hook **11** (7/16") **13** (1/2") 33 (1-5/16") minimum rear notch



NOTE: For frame applications Minimum three screws per bracket



TANDEM plus	TANDEM plus BLUMOTION	Drawer length	Inside cabinet depth with 295.3750.01 bracket		Profile length	Screw locations for panel cabinets	
	BEOMOTION		Maximum	Minimum		Α	В
	562F2290B10	229 (9")	299 (11-3/4")	266 (10-1/2")	262 (105/16")	133 (5-1/2")	229 (9")
562F3050	C 562F3050B	305 (12")	369 (14-9/16")	326 (12-7/8")	317 (12-1/2")	165 (6-1/2")	261 (10-1/4")
562F3810	C 562F3810B	381 (15")	446 (17-9/16")	403 (15-7/8")	394 (15-1/2")	165 (6-1/2")	357 (14-1/16")
562F4570	C 562F4570B	457 (18")	522 (20-9/16")	479 (18-7/8")	470 (18-1/2")	261 (10-1/4")	453 (17-13/16")
562F5330	C 562F5330B	533 (21")	598 (23-9/16")	555 (21-7/8")	546 (21-1/2")	261 (10-1/4")	517 (20-3/8")