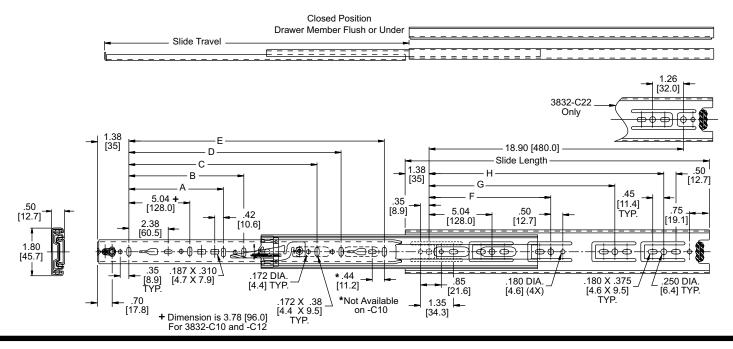


MODEL 3832C, 3834C **♦Cam**

Vertical Drawer Adjustment Cam 32mm System Box Drawer Slide Up To 100 lb. [45.5] Capacity

APPLICATIONS: For use in wood pedestals, dresser and desk drawers, casework, residential and kitchen cabinetry. Not intended for lateral file ◆ drawer applications. Use for side mount only. This product is covered by U.S. (5,980,007), (488,712) and various foreign patents issued and/or pending.



Finish 3832C: Bright electro-zinc (C), black

zinc (CB), white electrocoating (EW).

H-coat (CH) 3832 only

3834C: Bright electro-zinc (C), black

zinc (CB),

Length 3832C: 10" - 28" [250mm - 700mm]

3834C: 12" - 28" [300mm - 700mm]

3832C: Full extension Travel

3834C: 1" Over travel

Height 1.80" [45.7mm]

3832C: 100 lbs. [45.5kg.] Load

3834C: 90 lbs. [41.0 kg.]

Side Space .50" +0.062 / -0.0

[12.7mm +1.6 / -0.0]

Disconnect Front, handed lever

Mounting Side, optional face frame brackets

Hardware Flat head 6mm Euro System screw

or #8 pan head screw, Stainless

steel screws for (CH) finish only.

C & CB finish: Steel

Bearings EW finish: Acetal polymer in

drawer member

CH finish: Stainless steel

Features Drawer member cam action vertical adjustment, hold-in detent; silenced

open and closed; 32mm spacing on

cabinet member holes

Optional Weather-Resistant Finish (CH) 3832 only

Electro-zinc plating with H-coat overcoat provides 8 times more protection for installations subjected to indirect weather conditions. Also features stainless steel ball retainer and rivets.

Part Number	Slide Length	Slide 3832	Travel 3834	Α	В	С	D	E	F	G	Н
3832-C10	9.84 [250]	9.57 [243]						7.56 [192]			
3832-C12 3834-C12	11.81 [300]	12.00 [305]	13.00 [330]					9.52 [242]	8.82 [224]		
3832-C14 3832-C14	13.78 [350]	14.00 [356]	15.00 [381]					11.50 [292]	8.82 [224]		
3832-C16 3834-C16	15.75 [400]	16.00 [406]	17.00 [432]					13.47 [342]	8.82 [224]	12.60 [320]	
3832-C18 3834-C18	17.72 [450]	18.00 [457]	19.00 [483]			12.60 [320]		15.43 [392]	8.82 [224]	13.86 [352]	
3832-C20 3834-C20	19.69 [500]	20.00 [508]	21.00 [533]			12.60 [320]		17.40 [442]	8.82 [224]		
3832-C22 3834-C22	21.65 [550]	22.00 [559]	23.00 [584]			‡12.60 [320]	16.38 [416]		8.82 [224]		17.64 [448]
3832-C24 3834-C24	23.62 [600]	24.00 [610]	25.00 [635]	8.82 [224]		16.38 [416]		21.34 [542]	8.82 [224]	13.86 [352]	18.90 [480]
3832-C26 3834-C26	25.59 [650]	26.00 [660]	27.00 [686]	8.82 [224]		16.38 [416]		23.31 [592]	8.82 [224]		21.42 [544]
3832-C28 3834-C28	27.56 [700]	28.00 [711]	29.00 [737]	8.82 [224]	11.34 [288]	16.38 [416]		25.28 [642]	8.82 [224]	13.86 [352]	21.42 [544]

- ♦ A lateral file drawer is wider than it is deep.
- Minimum order quantities may apply.
- ‡ Not available on 3834-22.
- † Load rating based on 18" slides mounted in a 16" wide drawer cycled 50,000 times.

3832C-R4-0504.p65 5/13/2004, 12:34 PM



•

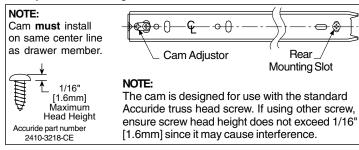
Installation Instructions

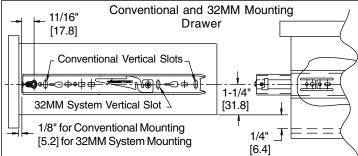
Install Cabinet Member

- Separate slide members by simultaneously lifting up the left hand disconnect lever and pushing down the right hand lever.
- Install cabinet (large) member first. For applications with an overlay drawer front, refer to Figure 1 for conventional mounting and Figure 2 for 32mm System mounting. For applications with an inset drawer front, set the slide back the thickness of the drawer front plus 1/8" [3.2mm].

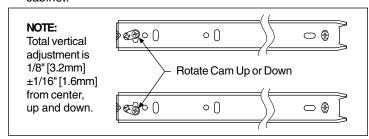
Install Drawer Member

3. Install the drawer member with a screw through the cam adjuster and through a hole or slot at the rear.



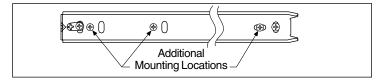


- Make sure the ball bearing retainers in the cabinet side are fully forward. Install drawer into cabinet. Close the drawer.
- Open the drawer and rotate the cam with a Phillips or Pozi screwdriver to vertically position the drawer in relation to the cabinet.




6. Install additional set screws to secure.

NOTE: Install drawer pulls or knobs after set screws are in place.

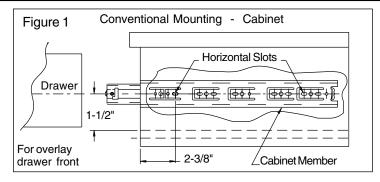


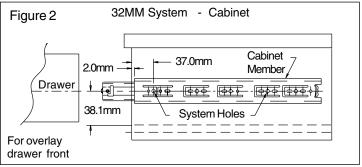
Slide Ordering Instructions

Complete your slide order for Accuride models 3832C or 3834C by specifying the following:



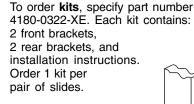
Copyright © 2003 Accuride International Inc. Printed in U.S.A. 3700-1107(9464)-MK576-R4-0504





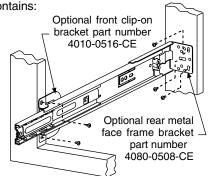
Optional Face Frame Brackets

Face frame brackets are ordered as a **kit** or in **bulk**. Brackets are available in clear zinc finish only. Mounting screws are not included.



For **bulk**, order 2 front brackets

(P/N 4010-0516-CE) and 2 rear brackets (P/N 4080-0508-CE) per pair of slides.



Packaging Options

Models 3832C, 3834C available in D-pack or bulk packaging. Model CH3832 available in D-pack only.

Distributor (D) Pack: All lengths are packaged 10 pair per box. Polybag includes one pair of slides with mounting screws.

Bulk (P) Pack: All lengths are packaged 10 pair per box. Slides and screws are ordered and packaged separately.

Specifications

Slide members and ball retainers: Cold rolled steel Ball bearings: Carburized steel / acetal polymer

NOTE: Specifications, materials, prices, terms, and delivery are subject to change without notice.



ACCURIDE INTERNATIONAL INC.

12311 Shoemaker Avenue Santa Fe Springs, CA 90670 TEL (562) 903-0200

FAX (562) 903-0208

www.accuride.com

Manufacturing, Engineering, and Sales

United States • Germany • Japan • Mexico • United Kingdom

Copyright © 2003 Accuride International Inc. Printed in U.S.A. 3700-9464(1107)-MK097-R4-0504